

#### Technical Data Data Sheet N1135, Rev. A

RoHS 🗭


# 89CNQ135/89CNQ150 SCHOTTKY RECTIFIER

#### Applications

- Switching power supply
- Converters
- Free-Wheeling diodes
- Reverse battery protection

#### Features

- 175℃ T<sub>J</sub> operation
- Ultra low reverse leakage current
- Soft reverse recovery at low and high temperature
- Low forward voltage drop
- Low power loss, high efficiency
- High surge capacity
- · Guard ring for enhanced ruggedness and long term reliability
- Guaranteed reverse avalanche characteristics
- This is a Pb Free Device
- All SMC parts are traceable to the wafer lot
- Additional electrical and life testing can be performed upon request



#### **Maximum Ratings:**

Characteristics	Symbol	Condition	Max.	Units
Peak Repetitive Reverse Voltage Working Peak Reverse Voltage DC Blocking Voltage	V <sub>RRM</sub> V <sub>RWM</sub> V <sub>R</sub>	-	135(89CNQ135) 150(89CNQ150)	V
Average Rectified Forward Current	I <sub>F (AV)</sub>	50% duty cycle @T <sub>c</sub> =132°C, rectangular wave form	40(Per Leg) 80(Per Device)	A
Peak One Cycle Non-Repetitive Surge Current(Per leg)	I <sub>FSM</sub>	8.3 ms, half Sine pulse	708	А

• China - Germany - Korea - Singapore - United States •

http://www.smc-diodes.com - sales@ smc-diodes.com -



Technical Data Data Sheet N1135, Rev. A



#### **Electrical Characteristics:**

Characteristics	Symbol	Condition	Тур.	Max.	Units
Forward Voltage Drop (Per leg) *	V <sub>F1</sub>	@ 40A, Pulse, T <sub>J</sub> = 25 °C @ 80A, Pulse, T <sub>J</sub> = 25 °C	0.82 0.88	0.99 1.14	V
	V <sub>F2</sub>	@ 40A, Pulse, T <sub>J</sub> = 125 °C @ 80A, Pulse, T <sub>J</sub> = 125 °C	0.62 0.72	0.69 0.78	V
Reverse Current (Per leg) *	I <sub>R1</sub>	$@V_R = rated VR T_J = 25 °C$	0.02	1.5	mA
	I <sub>R2</sub>	$@V_R = rated VR T_J = 125 °C$	4	21	mA
Junction Capacitance (Per leg)	Ст	$@V_R = 5V, T_C = 25 \ ^{\circ}C$ $f_{SIG} = 1MHz, VSIG=50mV(p-p)$	1200	1400	pF
Voltage Rate of Change	dv/dt	-	-	10,000	V/µs

\* Pulse width < 300  $\mu$ s, duty cycle < 2%

#### **Thermal-Mechanical Specifications:**

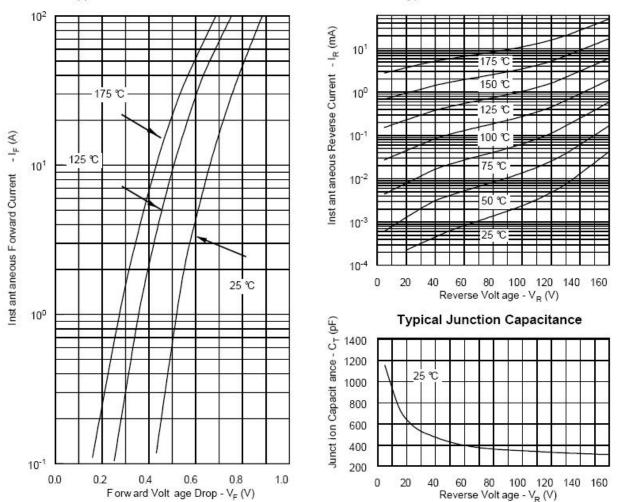
Characteristics	Symbol	Condition	Specification	Units
Junction Temperature	TJ	-	-55 to +175	°C
Storage Temperature	T <sub>stg</sub>	-	-55 to +175	°C
Typical Thermal Resistance Junction to Case (per leg)	R <sub>θJC</sub>	DC operation	0.85	°C/W
Typical Thermal Resistance Junction to Case (per package)	R <sub>θJC</sub>	DC operation	0.42	°C/W
Typical Thermal Resistance, case to Heat Sink	$R_{ hetacs}$	Mounting surface, smooth and greased	0.30	°C/W
Mounting Torquo	Тм		40(min)	Kalom
Mounting Torque	١M	-	58(max)	Kg-cm
Approximate Weight	wt	-	7.8	g
Case Style	PRM2 PRM2-SL PRM2-SM			

• http://www.smc-diodes.com - sales@ smc-diodes.com •

# Technical Data Data Sheet N1135, Rev. A

# RoHS 🗭

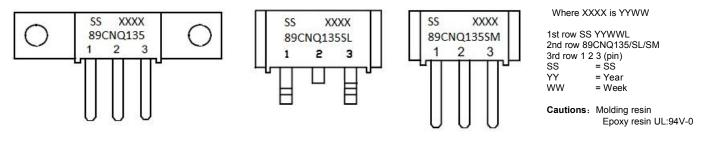
## **Ratings and Characteristics Curves**



### Typical Forward Characteristics

#### Typical Reverse Characteristics

### **Marking Diagram**



China - Germany - Korea - Singapore - United States http://www.smc-diodes.com - sales@ smc-diodes.com -



Data Sheet N1135, Rev. A

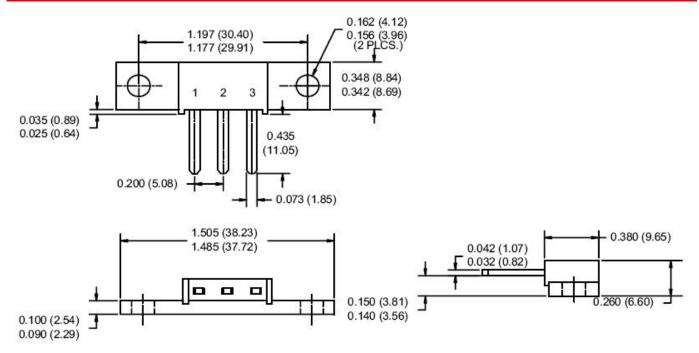
## **89CNQ SERIES**



#### **Ordering Information**

Device	Package	Terminals finish	Shipping
89CNQ135	PRM2	Nickel plated	48pcs / box
89CNQ135S	PRM2	Pure Sn dipped (dipped height 6-8 mm)	48pcs / box
89CNQ135SL	PRM2-SL	Pure Sn plated	100pcs / box
89CNQ135SM	PRM2-SM	Nickel plated	48pcs / box
89CNQ135SMS	PRM2-SM	Pure Sn dipped (dipped height 6-8 mm)	48pcs / box
89CNQ150	PRM2	Nickel plated	48pcs / box
89CNQ150S	PRM2	Pure Sn dipped (dipped height 6-8 mm)	48pcs / box
89CNQ150SL	PRM2-SL	Pure Sn plated	100pcs / box
89CNQ150SM	PRM2-SM	Nickel plated	48pcs / box
89CNQ150SMS	PRM2-SM	Pure Sn dipped (dipped height 6-8 mm)	48pcs / box

#### Mechanical Dimensions PRM2 (Inches/Millimeters)

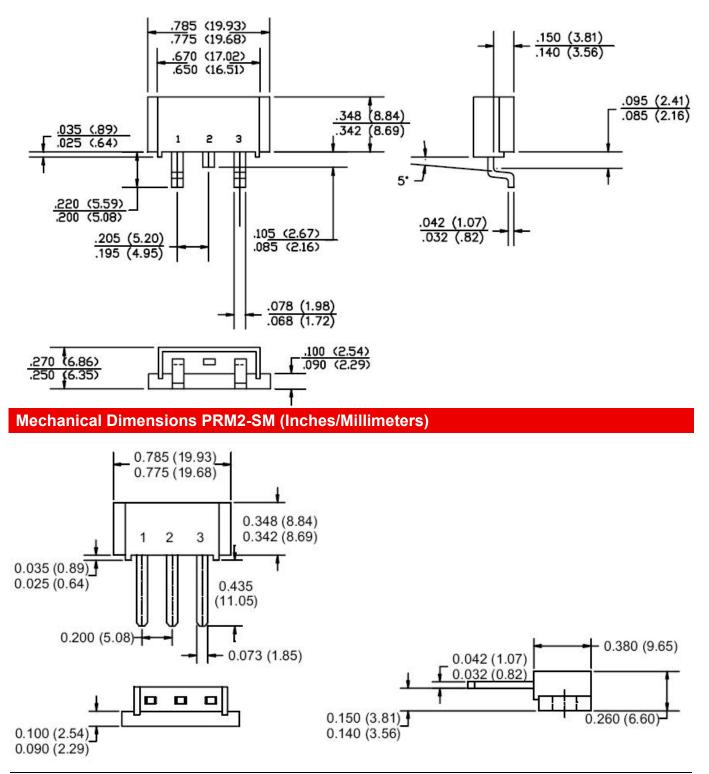




Technical Data Data Sheet N1135, Rev. A

RoHS 🗭

#### Mechanical Dimensions PRM2-SL (Inches/Millimeters)



China - Germany - Korea - Singapore - United States http://www.smc-diodes.com - sales@ smc-diodes.com -



#### Technical Data Data Sheet N1135, Rev. A

## **89CNQ SERIES**



#### DISCLAIMER:

1- The information given herein, including the specifications and dimensions, is subject to change without prior notice to improve product characteristics. Before ordering, purchasers are advised to contact the SMC - Sangdest Microelectronics (Nanjing) Co., Ltd sales department for the latest version of the datasheet(s).

2- In cases where extremely high reliability is required (such as use in nuclear power control, aerospace and aviation, traffic equipment, medical equipment, and safety equipment), safety should be ensured by using semiconductor devices that feature assured safety or by means of users' fail-safe precautions or other arrangement.

3- In no event shall SMC - Sangdest Microelectronics (Nanjing) Co., Ltd be liable for any damages that may result from an accident or any other cause during operation of the user's units according to the datasheet(s). SMC - Sangdest Microelectronics (Nanjing) Co., Ltd assumes no responsibility for any intellectual property claims or any other problems that may result from applications of information, products or circuits described in the datasheets.

4- In no event shall SMC - Sangdest Microelectronics (Nanjing) Co., Ltd be liable for any failure in a semiconductor device or any secondary damage resulting from use at a value exceeding the absolute maximum rating.

5- No license is granted by the datasheet(s) under any patents or other rights of any third party or SMC - Sangdest Microelectronics (Nanjing) Co., Ltd.

6- The datasheet(s) may not be reproduced or duplicated, in any form, in whole or part, without the expressed written permission of SMC - Sangdest Microelectronics (Nanjing) Co., Ltd.

7- The products (technologies) described in the datasheet(s) are not to be provided to any party whose purpose in their application will hinder maintenance of international peace and safety nor are they to be applied to that purpose by their direct purchasers or any third party. When exporting these products (technologies), the necessary procedures are to be taken in accordance with related laws and regulations..

http://www.smc-diodes.com - sales@ smc-diodes.com -